
MCAS IWAKUNI PROVOST MARSHAL'S OFFICE



Japanese Traffic Regulations for SOFA Licensed Drivers

Provost Marshal's Office Pass & Registration Marine Corps Air Station, Iwakuni DSN: (315) 253-3161 0827-79-3161

TABLE OF CONTENTS

Contact Phone Numbers	Pg.	3
Introduction	Pg.	4
SOFA Licensing	Pg.	4
Vehicle Registration	Pg.	4
Japanese Traffic Regulations Overview	Pg.	5-11
Driving Privileges	Pg.	12-13
Accident Reporting	Pg.	14-15
Rules of the Road	Pg.	16-20
Appendix A: Japanese Traffic Signs and Road Markings	Pg.	21-26



CONTACT PHONE NUMBERS



1) Pass & Registration Office	253-3161
2) Pass & Registration Supervisor	253-3135
3) Traffic Court Clerk	253-3432
4) Traffic Accident Section	253-5418
5) PMO Desk Sergeant	253-3303
6) Emergency Dispatch (On Base)	911/119
6) Emergency Dispatch (Off Base)	0827-21-7700

INTRODUCTION

1. <u>Purpose</u>. This handbook covers common elements of Japanese traffic regulations and laws, where applicable, for Status of Forces Agreement (SOFA) sponsored personnel, i.e. U.S. armed forces, government civilian employees, family members, and contractors.

2. General

a. The operation of privately owned vehicles (POV) within Japan is considered a privilege agreed between U.S. Forces Japan and the Japanese Provincial Government. Like all high-level agreements of this nature, adherence to local laws and regulations are critical to ensure the agreement remains in good standing. Driving privileges can be revoked through formal Traffic Court adjudication or simply through command administrative action based on the desires and needs of the commander.

b. The operation of a motor vehicle within Japan carries similar responsibilities and consequences as operating a motor vehicle in the U.S. with few exceptions. A significant difference under Japanese law involves categorizing anyone with a motor vehicle operator's license as a "professional driver." While driving in the U.S. is more or less taken for granted these days for anyone 16 years of age or older, Japanese citizens must devote considerable time and money toward obtaining their license through a government approved professional driving school. As such, traffic accidents that result in personal injury or death frequently lead to criminal prosecution under article 211 of the Japanese Penal Code, "Injury or Death through Occupational or Professional Negligence."

c. Penalties can be costly and severe as at-fault drivers will typically be subject to the Japanese traffic law. SOFA licensed drivers are subject to steeper fines and more severe penalties for non-injury related traffic offenses such as DUI/DWI, speeding, and illegal parking.

3. <u>Traffic Signs.</u> Traffic signs used throughout Japan are considered international standard road signs. Vehicle operators licensed anywhere outside the United States should find the road signs depicted in Appendix C easily recognizable.

4. Disclaimer

a. This handbook includes SOFA licensing, vehicle registration, traffic safety regulations/requirements while operating a motor vehicle on Marine Corps Air Station Iwakuni and in Japan.

b. This handbook is generic in nature and does not cover every possible scenario a SOFA licensed driver may find themselves faced with when operating a motor vehicle on/off base. Drivers are reminded to remain vigilant, obey all traffic laws, and drive defensively at all times to ensure safely navigating a motorized vehicle during your overseas tour.

SOFA LICENSING

1. <u>Licensing</u>. Driving a Privately Owned Vehicle (POV) or a Government Motor Vehicle (GMV) in Japan is a privilege granted by the installation commander. Persons that accept the privilege must comply with U.S. and GOJ laws, regulations, and instructions governing motor vehicle operations. They must be licensed to operate motor vehicles in appropriate classifications and not be under suspension or revocation.

2. <u>Licensing Requirements</u>. All applicants must have their valid CAC Card, Dependent ID Card, or authorized ID card present at the time of license issuance. The below requirements must be met before issuance of a USFJ Form 4EJ (SOFA License) for operating a POV.

- a. Armed Forces Active Duty and Dependents
 - 1) Must attend the Welcome Aboard Indoctrination Brief.
 - 2) Must take the (USFJ) SOFA license course and pass the written exam.
 - 3) Valid U.S. Driver's License or equivalent (refer to authorized countries
 - or Certificate of Driving School Education).
 - 4) Orders (Accompanied or Unaccompanied).
 - 5) Command Sponsorship or non-Command Sponsored.
 - 6) Area of Clearance.
 - 7) E-5 and below Additional requirements: Letter from UNIT

COMMANDING OFFICER, if on accompanied orders, waiver letter from UNIT COMMANDING OFFICER of in country requirement. NOTE: Must be COMMANDING OFFICER Signature, "No by Directions Letters." 8) Active Duty Additional requirements: If 25 years old or younger, must show proof of Drive for Life Certification.

9) Dependents Additional requirements: If under the age of 18 years old Sponsor must sign authorization, must show Certificate of Driving School Education, and license issued "On Base Only".

- b. Civilian/NAF
 - 1) Must attend the Welcome Aboard Indoctrination Brief.
 - 2) Must take the (USFJ) SOFA license course and pass the written exam.
 - 3) Valid U.S. Driver's License or equivalent (refer to authorized countries or Certificate of Driving School Education).
 - 4) Travel Orders with family member names listed (CONUS hire).

5) Letter of Employment with family members listed (CONUS or Local hire).

6) Area clearance with family members listed (CONUS hire).

- c. Contractor
 - 1) Must attend the Welcome Aboard Indoctrination Brief.
 - 2) Must take the (USFJ) SOFA license course and pass the written exam.
 - 3) Valid U.S. Driver's License or equivalent (refer to authorized countries
 - or Certificate of Driving School Education).
 - 4) Letter of Employment (i.e. contract, LOA).
 - 5) Contract with dependent support.
 - 6) SOFA Verification letter.

SOFA LICENSING CONT'D

d. College Students

1) Students' name must be on sponsor's original orders, letter of employment, or area clearance to Japan.

2) Students' must attend the Welcome Aboard Indoctrination Brief.

3) Students' must have a valid armed forces dependent identification card.

4) Students' must have a valid operator's permit from the United States or approved country. If a permit is not valid, a letter from the issuing authority (Department of Motor Vehicles) stating the operator's permit is valid must be presented.

5) Student must pass a written SOFA exam and sponsor must sign the application card.

6) Students over 18 years of age may sign the application.

7) All visiting college students USFJ Form 4EJ licenses will expire on the day they return to the continental United States (CONUS) or country they attend college.

8) A student will have to reapply for an operator's permit each time, retaking the SOFA test and showing supporting documentation.

e. Student/Learner's Permit's

- 1) Must have attended the Welcome Aboard Indoctrination Brief.
- 2) Pass a written SOFA exam with a minimum score of 80 percent.
- 3) Permits will be valid for no more than 90 days.

4) Permits are only valid aboard U.S. military installations and only when the

permit holder is accompanied by a current USFJ Form 4EJ permitted operator.

5) Proof of registration in a certified formal driving course such as that provided at MCCS.

6) Upon successful completion of the school, the applicant will be issued a restricted permit, which will allow the individual to drive "On-Base Only" for the first 30 days.

7) After 30 days, the restriction may be lifted by PMO.

8) Driving School for Family Members 16 Years Old and Older.

9) The applicant's sponsor, parent, or legal guardian must show proof of registration in a certified formal driving course such as that provided at MCCS.

10) Upon passing an eye exam, an "On-Base Only" learner's permit will be issued for 90 days to a parent/spouse/guardian. The purpose of this permit is to assist the applicant with becoming comfortable behind the wheel before attending the certified formal driving course.

11) Applicants who successfully complete the certified formal driving course and have attained their 18th birthday will be issued a restricted 30 day "On-Base Only" learner's permit. Upon completion of the 30 day requirement, the applicant can have the "On-Base Only" restriction removed.

12) Applicants who have not attained their 18th birthday will be issued an "On-Base Only" restricted operator's permit until they reach their 18th birthday after which the "On-Base Only" restriction may be lifted by PMO.

MOTORCYCLE LICENSING

1. <u>Motorcycle Licensing Requirements</u>. All applicants must have their valid CAC Card, Dependent ID Card, or authorized ID card present at the time of license issuance. The below requirements must be met before issuance of a USFJ Form 4EJ (SOFA License) for operating a motorcycle. All requirements for obtaining a SOFA license must be met before obtaining a motorcycle endorsement.

- a. Active Duty, Civilian Component, and Dependents
 - 1) Must have an issued SOFA license.
 - 2) Must have a valid U.S. license.

3) If stateside endorsement 30 day (On Base Only). This is temporary not to exceed 30 days to attend the first available Basic Riders Course is available.

- 4) Must have completed the required motorcycle training.
- 5) Must be endorsed by MCAS Iwakuni Safety Office.
- 6) Must have card or certification of required training.

7) Dependents Additional requirements: If under the age of 18 years old Sponsor must sign authorization, and license issued "On Base Only".

- b. Active Duty E-5 and Below
 - 1) Must have an issued SOFA license.
 - 2) Must have written authorization from their unit which authorizes (purchase, operation, and registration) of a motorcycle.
 - 3) Must have a valid U.S. license.

4) If stateside endorsement 30 day (On Base Only). This is temporary not to exceed 30 days to attend the first available Basic Riders Course is available.

- 5) Must have completed the required motorcycle training.
- 6) Must be endorsed by MCAS Iwakuni Safety Office.
- 7) Must have card or certification of required training.
- c. Passenger Endorsement
 - 1) Must be endorsed by MCAS Iwakuni Safety Office.

VEHICLE REGISTRATION

1. <u>Vehicle Registration</u>. Registration of all privately owner motor vehicles is mandatory. Registration will be accomplished with the Government of Japan (GOJ) and military authorities. The only exception is vehicles which are used solely for off road purposes. These do not need to be registered with the GOJ, but must be registered with the PMO Pass and Registration.

2. <u>Registration Requirements</u>. Upon receiving, taking permanent possession of and/or selling a motor vehicle, United States Forces Japan (USFJ) personnel will report to PMO Pass and Registration with the following documents. Officially sponsored family members (spouse) with valid SOFA license are authorized to register privately owned motor vehicles in their sponsor's name with a Special Power of Attorney (SPOA).

a. Active Duty, Civilian Component, and Dependents

- 1) Proof of ownership of the vehicle (title in owner's name).
- 2) A valid USFJ form 4EJ (Status of Forces Agreement (SOFA) driver's license).
- 3) Japanese Compulsory Insurance (JCI) certificate.

4) Proof of additional secondary insurance for bodily injury and property damage in the amount of at least: 30,000,000 yen bodily injury and 3,000,000 yen property damage.

5) Proof of USFJ status (either an active duty U.S. Armed Forces identification card or civilian uniformed services identification and privilege card stipulating sponsor status).

6) Proof of GOJ registration, road tax and JCI receipt in owner's name for final registration.

3. <u>Registration Requirements</u>. The total number of registered privately owned motor vehicles per SOFA status registrant will be limited to two passenger vehicles and one motorcycle for accompanied personnel regardless of the number of licensed drivers in the family. Unaccompanied personnel will be limited to one passenger vehicle and one motorcycle. Active duty personnel who get married to local nationals that are on unaccompanied orders will still be limited to one passenger vehicle and one motorcycle unless approved for an accompanied tour.

4. <u>Power of Attorneys</u>. Powers of Attorney (POA) will not be utilized for the sale, re-sale, or deregistration of any vehicle except for humanitarian reasons only (i.e., Emergency PCS). PMO Pass and Registration office will review each request on a case-by-case basis.

5. <u>Shipping Vehicles</u>. Refer to DMO for guidance concerning the shipping of vehicles to CONUS. For the vehicle deregistration for shipping CONUS contact PMO Pass and Registration.

JAPANESE TRAFFIC REGULATIONS OVERVIEW

1. Traffic Lanes

a. A primary traffic rule throughout Japan dictates all vehicles (motorized or pedaled) remain to the far left side of the roadway where road conditions permit. Vehicles may partially cross or fully cross over multiple lanes to reach the far right side of the roadway under the following circumstances:

1) When traveling on multi-lane roadways.

2) Whenever the width of the left half of the road is insufficient for a vehicle to proceed.

3) Whenever a vehicle is unable to proceed on the left side of the road due to road damage, road construction work, or other impediments.

4) Whenever attempting to pass another vehicle.

5) When merging across multi-lane roadways in order to make a right-hand turn.

b. Vehicles may pass other vehicles under the conditions prescribed above when the center of the road is marked by a solid or broken **WHITE** line. The following road markings prohibit passing:



Figure 1: Passing lane markings

(1) Solid yellow centerline = No passing from either lane.

(2) Double solid yellow centerline = No passing from either lane.

(3) Solid yellow line next to a broken yellow centerline = No passing from the lane nearest the solid yellow line.

CAUTION: When operating a vehicle at night during inclement weather, road markings and lane separation lines tend to "fade" due to the type of paint used on Japanese roadways.

c. Whenever a sidewalk is separated from the roadway, vehicles must travel on the roadway. However, a vehicle may cross a sidewalk when this is the only way to enter or exit a business, private residence, or similar location. **Pedestrians on sidewalks and crosswalks have the right of way at all times.**

d. Vehicles must not be driven into safety zones.

e. Lanes designated for specific types of vehicles (bus lanes for example), are required to travel in the specific lanes designated for that type of vehicle.



Figure 2: Bus Preferred Lane

f. Bus Exclusive or Preferred Lanes are designated "priority" for public buses, school buses and taxicabs. All other vehicles, with the exception of motorcycles are required to move out of the lane immediately when a bus or taxi approaches from the rear.

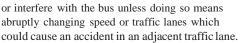
g. Bus exclusive lanes are for buses, taxicabs with passengers and motorcycles exclusively during certain hours of the day. These times will be clearly marked on roadways. The only time POV's are allowed in the bus exclusive lane is to make a left turn. In this instance, you can move into the bus exclusive lane 100 feet (30 meters) prior to your turn, provided you do not interfere with a bus or taxicab's right of way.



Figure 3: Bus Exclusive Lane

h. When a public bus is signaling to leave a bus stop, no

vehicle shall impede



i. The following requirements must be adhered to when meeting a bus on any installation:

(1) When the bus stops, do NOT proceed. All vehicles, in both directions must immediately stop until the bus moves or the bus driver signals vehicles to proceed.



Figure 4: DoDEA School Bus

(2) Pay close attention to pedestrians (children) disembarking from a bus to ensure they do not attempt to cross the street once the bus leaves.

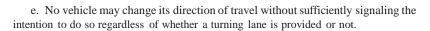
2. Common"Rules of the Road"

a. Seat belts shall be worn (on/off base) by all personnel when a motor vehicle is in operation.

b. Vehicles will not enter any area of the roadway marked or blocked to impede motorized vehicle traffic.

c. Vehicles must come to a <u>complete stop</u> at all <u>stop lines</u> at pedestrian crosswalks (when occupied), or at uncontrolled intersections where stopping is required by law.

d. When three or more adjoining lanes in the same direction of travel occur, the far right lane is considered the passing lane.



3. <u>Common Traffic Rules for Motor Vehicles on National Expressways and Exclusive</u> <u>Roadways</u>

a. Motor vehicles entering the primary lane of travel on an Expressway must use the speed-acceleration lane to enter.

b. Motor vehicles intending to exit an expressway must travel in the lane nearest the exit and use the speed-deceleration lane if provided.

c. Motor vehicles attempting to merge into a primary lane of travel must not obstruct the passage of vehicles already traveling in the primary lane of travel.

d. It is the vehicle operator's responsibility to ensure a vehicle is mechanically sound, properly serviced and cargo secured prior to traveling on an Expressway or Vehicle Exclusive Roadway. Violation of this requirement, either through negligent breakdown or cargo loss, may result in monetary fines and/or penal action (confinement).

e. Should the need arise to stop a vehicle due to a malfunction or breakdown, the vehicle must be moved completely off the expressway and warning devices (flares/safety triangles) posted to clearly indicate the vehicle is stopped for emergency or maintenance reasons.

f. Vehicles stopped on Expressways at night are required to display parking lights and/or emergency flashers and road flares as needed. It is recommended that emergency flashers be used any time a vehicle is stopped along a roadway for any purpose.

4. Speed Limits

a. Speed limit signs are depicted in kilometers per hour (km/h) rather than miles per hour (mph). For example, Figure 7 means 50 km/h, <u>NOT</u> 50 mph. Speedometers similar to Figure 8 on all Japanese, European, and U.S. modeled vehicles manufactured in Japan, depict km/h.



Figure 6: Sanyo Expressway

b. Posted speed limits are significantly lower than most European and U.S. drivers are accustomed to. The congestednarrow roadways throughout Japan dictate that reduced speed limits must be observed to ensure public safety.

c. Other than Expressways, the maximum speed limit for motor vehicles operating off U.S. installations is as follows unless reduced speed limits are otherwise posted:



Figure 7: Speed Limit Sign

(1) The maximum speed is $\underline{60}$ km/h for all trucks



Figure 8: Speedometer in km/h

less than 5 tons, and all passenger vehicles (including buses and motorcycles with 25cc engine displacement and higher).

(2) The maximum speed is $\underline{50}$ km/h for all trucks over 5 tons, all special vehicles (cement trucks, wreckers), and motorcycles or scooters under 25lcc.

(3) The maximum speed is <u>30</u> km/h for any 2-wheeled vehicle under 50cc displacement.

d. When traveling on Expressways and Exclusive

Use Roadways, vehicles will not operate lower than the posted minimum speed limit unless it is unsafe to do so due to hazardous weather and/or road conditions.

e. When following another vehicle, Japanese law requires drivers maintain adequate separation distance to prevent colliding with the vehicle being followed in the event the vehicle makes an abrupt stop. The same is true when initiating a stop or turn. Drivers should avoid making sudden stops or last minute turns. A general rule is to apply the **3-4 second rule** when driving conditions permit. To calculate the 3-4 second rule, pick a stationary object along the traveled roadway. Once the vehicle in front of you crosses that point, start counting. You should reach the same object by the time you say "3 or 4." Note that highly congested urban areas will be difficult to apply this rule, so drivers must remain consistently vigilant when driving in these types of conditions.

5. <u>Overtaking and Passing</u>. "Passing" means going around a slower vehicle to the right on a two-way roadway. "Overtaking" refers to one vehicle moving past a slower vehicle on a one-way or multi-lane roadway.

a. Overtaking and passing violations account for a high percentage of motor vehicle mishaps in Japan due to the limited availability of dedicated passing lanes on typical roadways. Extreme caution must be used any time an attempt is made to overtake or pass a slower vehicle.

b. Vehicles attempting to pass another vehicle must typically pass to the right of the vehicle being overtaken. Certain conditions permit passing on the left; multi-lane

roadways for example or when a vehicle in front of you is stopped or slowing its speed to make a right turn. Additional passing restrictions include:

(1) Passing a vehicle if the vehicle indicates or appears to be in the process of passing another vehicle (dual passing).

(2) Not passing if the vehicle ahead is proceeding parallel with or at the same speed as another vehicle (side by side).

(3) Drivers shall not zigzag (cut) into lanes of traffic that are proceeding slowly or when traffic has stopped. The restriction not only applies to intersections, but any location along the roadway where traffic is proceeding at a slow pace.

(4) Passing is prohibited within 30 meters of a crosswalk or intersection, on blind curves, near the top of upgrades or on steep downgrades, inside tunnels (unless multi-lane roadway), and in designated "No Passing Zones" as marked by a posted traffic sign.

6. Parking and Stopping

a. "No Parking Zones" and/or "No Stopping Zones" are designated by posted traffic signs as depicted in Appendix C. Figure 9 depicts a Safety Zone designation – these can be found in front of fire departments or police stations.

b. Drivers are not permitted to stop or park at posted areas along the roadway except under the following circumstances:

(1) When executing a temporary stop to clear the lane of travel for an emergency vehicle, as directed by a uniformed police officer, or to avert danger.

Figure 9: Safety Zone Designation

(2) Within 5 meters or less of a fire station, a fire hydrant, or a fire station's fire truck entrance/exit road.

(3) Within 1 meter or less of a fire alarm.

(4) Temporary stops at designated intersections or crosswalks as required by law.

c. When parking meters are installed, drivers are required to activate the meter unless otherwise posted. If time limits are exceeded, vehicles may be towed. Recovering a vehicle after it has been towed can be costly and time consuming.

d. Parking a vehicle in any of the following locations is considered a violation of Japanese law unless permission is granted beforehand by a local police box having jurisdiction over the proposed parking location:

(1) Within 3 meters or less of a motor vehicle entrance or exit that provides access to a main roadway.

(2) Within 1 meter or less of a fire alarm.

(3) Within 5 meters or less of a roadway construction project.

(4) Many roadways within U.S. Forces installations are designated as fire lanes. Be aware of painted curbs (red/yellow) as these designate either no parking or fire lanes.

(5) Parking on grass or bare terrain on U.S. Installations is prohibited unless where otherwise posted.

e. No vehicle will park in any location where there is less than 0.5 meters of clear-space between the vehicle and the roadway. This does not apply for temporary stops to load or unload cargo or people, when the driver leaves the vehicle temporarily, or to provide emergency response to a sick or injured person.

f. Abrupt vehicle stops are to be avoided unless required to avoid an accident.

g. When a vehicle is stopped to load or discharge people or cargo, it must be stopped as close as possible to the left edge of the roadway and in such a manner the vehicle does not impede traffic.

h. On a one-way street, and if so designated by a posted traffic sign, vehicles may be parked along the right side of the roadway.

i. Designated parking spots may have police imposed time limits to prevent continuous parking. Vehicle operators need to verify time limits if parking for an extended time period.

j. A police officer may order a vehicle to be moved or parked in a different manner so as not to obstruct the flow of traffic. When the vehicle operator is not available, police may have the vehicle moved up to 50 meters from where it was originally parked to help prevent a hazardous condition. If moving the vehicle 50 meters does not solve the problem, the vehicle may be impounded. The vehicle operator assumes all costs associated with moving or impounding the vehicle.

7. Roadway Intersections

a. Vehicle right-of-way at uncontrolled intersections is observed as follows:

(1) Vehicles traveling on a priority road have the right-of-way.

(2) A vehicle approaching an intersection from left has the right-of-way over a vehicle approaching the intersection from the right.

b. Any roadway with a centerline or traffic lane that crosses through an intersection is considered the priority road and vehicles traveling on this road have the right of way.

c. Drivers entering or traveling through an intersection are required to pay attention to other vehicles in the intersection as well as pedestrians that may be in crosswalks in close proximity to the intersection.

d. Vehicles shall not enter an intersection even if a traffic signal is green if doing so will block cross traffic due to stalled rush-hour traffic.

e. Vehicles shall not enter crosswalks, railroad crossings, or any other portion of the road that may impede vehicle or pedestrian cross traffic due to stalled rush-hour traffic.

f. Left turns on a red traffic light after a complete stop **is prohibited off military** <u>installations</u> unless permitted by a traffic control device (green signal arrow or a white sign with a blue arrow).

8. <u>Vehicle Signaling</u>. When making a lane change or turning any direction, vehicle operators are required to use either the vehicle's turn signal or hand signal at least 30 meters prior to an intended turn or lane change. Drivers should ensure that vehicle signals are turned off after the lane change or turn has been made.

9. <u>Use of Vehicle Horn</u>. It is not acceptable to sound a vehicle's horn unless where required by law or in an effort to avert a hazardous situation.

10. <u>Headlight use during Inclement Weather</u>. Japanese traffic law does not require the use of headlights during periods of reduced visibility due to inclement weather. However, headlight use is **mandatory** aboard all U.S. installations and highly encouraged during periods of reduced visibility when driving off an installation.

11. <u>Vehicle Maintenance Requirements</u>. Under Japanese traffic law, police officers have the right to stop a vehicle when the vehicle does not appear to be mechanically sound or safe to be on the road. Police officers may also conduct an on-the-spot vehicle inspection and provide the vehicle operator with an itemized maintenance list. Police officers may also affix a sticker to the front of the vehicle, clearly visible to all, denoting that the vehicle is in need of maintenance. The sticker can only be removed by a Police Officer after all discrepancies to the vehicle have been



Figure 10: Left Turn Permitted on Red



Figure 11: Sound Horn

repaired and certified. SOFA licensed drivers should note that vehicles must be inspected every two years for a Japanese Compensatory Insurance (JCI). Vehicles passing a JCI must display an up to date inspection sticker in their vehicle's windshield. Vehicles that do not pass this inspection, or vehicles with expired inspection stickers, are not allowed to be driven. Contact PMO Pass and registration for further information.

CHAPTER 1: DRIVING PRIVILEGES

1. <u>Implied Consent</u>. Any person subject to MCAS Iwakuni Motor Vehicle Traffic Supervision order shall be deemed to have consented to evidentiary tests of their blood, breath and/or urine to determine the blood alcohol or drug content (BAC). This consent applies when lawfully stopped, detained, apprehended, or cited for any driving offense committed while driving or in physical control of a motor vehicle in Japan, whether on or off a military installation. If a licensed driver is suspected of Driving Under the Influence (DUI) of drugs or alcohol and refuses at any time to give a sample of their blood, breath or urine, will be automatically considered as a refusal. Any person deemed deceased, unconscious, or otherwise in a condition rendering them incapable of refusal, shall be deemed not to have withdrawn their consent and such tests may be administered whether or not such person has been told that their failure to submit to or complete the test will result in the revocation of their driving privileges.

2. Suspension or Revocation of Driving Privileges

a. The MCAS Iwakuni Traffic Court magistrate will adjudicate all traffic cases and will suspend/revoke driving privileges as deemed appropriate by traffic court requirements.

b. Commanding Officers may revoke a service-members driving privilege.

3. Restrictions on Use and Operation of Motor Vehicles

a. Authorized drivers will not rent, lend, or permit the use or operation of their POVs by persons other than those who possess a valid operator's permit (USFJ Form 4EJ), except for the temporary convenience of the owner or his or her family, such as when the vehicle is in any of the following conditions:

(1) Undergoing maintenance or repair.

(2) Being shipped into or out of Japan.

(3) Stored in a parking lot or garage.

(4) Placed in temporary storage pending authorized disposition to the resident of

Japan.

(5) Undergoing inspection and processing at a GOJ Land & Transportation

Office (LTO).

(6) Being driven by a properly licensed or authorized individual while the owner/ operator is incapable of driving (e.g., physically incapacitated, too tired, or consumed any amount of alcohol).

b. Daiko Taxi Service

(1) Daiko Taxi Service allows a SOFA member who is incapable of driving his/ her vehicle (e.g., physically incapacitated, too tired, or consumed alcohol) to employ a commercial driving service to provide an additional driver for the purpose of returning an owner and POV to the owner's residence.

CHAPTER 1: DRIVING PRIVILEGES (CONT.)

(2) Insurance regulations require the SOFA member to ride in the Daiko taxi (not the SOFA member's own vehicle) as a passenger while a Daiko licensed operator drives the SOFA member's vehicle behind the taxi to the owner's final destination.

c. Personnel will not operate a rented or borrowed motor vehicle, including any Japanese-owned motor vehicle, unless the following requirements are met:

(1) Operators have a valid USFJ Form 4EJ for the type of motor vehicle operated.

(2) If the owner is unavailable (e.g., deployed, TAD, leave, etc.), operators have the owner's written permission in their immediate possession while operating the motor vehicle.

(3) The vehicle is covered with appropriate insurance.

d. All personnel operating a motor vehicle in Japan must produce upon request from military or Japanese law enforcement officials the following:

(1) Proof of vehicle ownership or registration as required by the issuing authority;

(2) A valid USFJ Form 4EJ, operator's permit supported by an official DoD Identification Card or passport with sofa stamp; and

(3) Proof of Japanese Compulsory Insurance (JCI) and property damage liability insurance (PDI).

Note: Per HQ USFJ INST 31-205, Chap 2, Figure 1. SOFA Status/Permanent Party Members are not authorized to operate SOFA plated vehicle with an International Driver's Permit (IDP).

e. Driving without a Driver's permit

(1) Driving without a valid driver's license, aiding and abetting another to drive without a valid driver's license, improper acquisition of a driver's license and knowingly loaning a vehicle to someone who does not possess a valid driver's license can result with a fine and or punishment of up to 3 years confinement and no more than 500,000 yen.

(2) Anyone who gets in a vehicle while knowing the driver does not possess a valid driver's license can receive a fine/punishment of 500,000 yen or up to 3 years confinement.

CHAPTER 2: ACCIDENT REPORTING



Figure 12: Typical car accident in Japan

1. <u>Accidents and Accident Reporting Policy</u>. Persons involved in a motor vehicle accident shall immediately report it to MCAS PMO. The telephone number is on the backside of SOFA license. Additionally, if off-base, notify Japanese police by the most expeditious means.

a. Whenever the driver of a vehicle fails or is physically incapable of reporting an accident and another occupant in the vehicle at the time of the accident is capable of doing so, the occupant shall report the accident.

b. The driver of any vehicle involved in an accident resulting in injury or the death of any person, or property damage, shall immediately stop their vehicle at the scene of such accident (or as close thereto as possible) and remain at the scene of the accident until military police arrive.

c. The driver of any vehicle involved in an accident shall give his/her name, address, vehicle registration number, name of insurer, insurance policy number, insurance expiration date, and, upon request, show his/her operator's permit to any person injured in such accident or to the driver, occupant, or person attending any vehicle or other property damaged in such accident. The same information shall be provided to any law enforcement personnel at the scene of the accident or later investigating the accident.

d. Duty of Witness to Remain at Accident Scene

(1) Witnesses to an accident shall not depart the scene of a traffic accident until their identity has been furnished to law enforcement personnel.

(2) Witnesses to an accident shall give any assistance needed when requested by law enforcement personnel.

e. For off-base accidents, military police will respond to the scene upon notification. In such accidents, military police will assist Japanese police and the parties

CHAPTER 2: ACCIDENT REPORTING (CONT.)

involved in exchanging information. On rare occasions due to the distance of the traffic accident, AID will talk to the SOFA status members over the phone to obtain the required information. The operators will report to PMO immediately upon returning to the Iwakuni area.

f. The owner/operator of every vehicle involved in a traffic accident shall report the circumstances of surrounding their accident to their respective insurance company that issued a policy on the involved vehicle.

CHAPTER 3: RULES OF THE ROAD

1. Alcohol Standards

a. Driving Under the Influence/DrivingWhile Intoxicated

(1) No person may operate or be in physical control of any motor vehicle while under the influence of intoxicants, including beverages, drugs, or any combination.

(a) If a person's BAC is determined to be a level of .03 percent OFF BASE or .05 percent ON BASE by weight of alcohol in the person's blood, the person shall be considered as Driving Under the Influence (DUI).

(b) If a person's BAC is determined to be .10 percent or more by weight of alcohol in the person's blood, or if tests reflect the presence of illegal drugs, the person shall be determined to be "Driving While Intoxicated" (DWI).

(2) When a person submits to a blood test at the request of law enforcement personnel under the provisions of Implied Consent, only a physician, nurse, or other qualified person may withdraw blood for the purpose of determining the alcohol or drug content therein. This limitation shall not apply to collecting breath or urine specimens.

(3) When a person submits to a chemical test (Figure 13) or tests at the request of law enforcement personnel, full information concerning the test or tests shall be made available to that person and their commander or immediate supervisor.

(4) If a person refuses to submit to a chemical test, evidence of refusal shall be admissible in any prosecution or proceeding arising out of acts alleged to have been committed while the person was driving, operating, or in physical control of a motor vehicle. These are grounds for Immediate Suspension of Driving Privileges.



Figure 13: U.S. Standard Breathalyzer



Figure 14: Japanese Standard Breathalyzer (Kitagawa Balloon Test)

b. Japanese Standard

(1) Japanese police determine the degree of intoxication by use of the Kitagawa Balloon test (see Figure 14) which measures milligrams of alcohol per liter of expired breath. When a reading of 0.15 mg/l (the equivalent of 0.03% BAC) of expired breath is

obtained, it shall be presumed for the purposes of prosecution in Japanese courts that the person was under the influence of alcohol.

c. <u>Open Containers of Alcoholic Beverages</u>. Operators and passengers of motor vehicles are prohibited from having open containers of alcoholic beverages in their possession.

2. General Provisions and Restrictions

a. <u>Obedience to Police Officers and Other Authorities</u>. All persons shall comply with any lawful order or direction of any police officer, fireman, or uniformed adult school crossing guard to direct, control, or regulate traffic.

b. <u>Drivers to Exercise Due Care</u>. Every driver shall exercise due care to avoid colliding with any pedestrian or any person operating a vehicle. Drivers shall give an audible signal when necessary and shall exercise proper precautions upon observing any child, pedestrian, or any obviously confused, incapacitated, or intoxicated person.

c. <u>Unattended Motor Vehicle</u>. No person driving or in charge of a motor vehicle shall permit it to remain unattended without first stopping the engine, locking the ignition, removing the key from the ignition, effectively setting the brake, and when upon any grade, turning the front wheels to the curb or side of the highway.

d. <u>Unattended Children</u>. Children nine years of age or younger will not be left unattended in a vehicle at any time.

e. Limitations on Reverse Direction. The driver of a vehicle shall not:

(1) Drive in reverse direction unless such movement can be made safely and without interfering with other traffic;

(2) Drive in reverse direction upon any shoulder or roadway of any controlled access highway.

f. <u>Operation of Vehicles Upon Approach of an Emergency Vehicle</u>. Upon the approach of an emergency vehicle making use of audible and/or visual signals, vehicle drivers shall yield the right of way, drive parallel to and as close as possible to the closest edge or curb of the roadway, and immediately stop unless doing so would be unsafe. Drivers shall stop clear of any intersection and remain in such position until the emergency vehicle has passed, except when otherwise directed by law enforcement personnel.

g. <u>Following Emergency Vehicles Prohibited</u>. No vehicle driver shall follow any emergency vehicle making use of audible and/or visual signals closer than 500 feet (152 meters) or park within 500 feet (152 meters) of where an emergency vehicle has stopped to answer a call.

h. <u>Following Too Closely</u>. The driver of a motor vehicle shall not follow another vehicle more closely than is reasonable, having due regard for the speed of such vehicles, traffic congestion, and condition of the highway.

3. Lane Usage

a. <u>One-Way Roadways and Rotary TrafficIslands</u>. Upon a roadway designated for one-way traffic by an official traffic control device:

(1) A vehicle shall be driven only in the designated direction.

(2) When no road markings exist to indicate a separation of two or more lanes of travel, then only one lane shall be presumed to exist and passing is prohibited.

(3) Drivers shall obey the directions of official traffic control devices installed to prohibit the changing of lanes or sections of roadway.

b. <u>Driving on Divided Highways</u>. When a highway is divided into two or more roadways by an intervening space, physical barrier, or indicated section constructed to impede vehicular traffic; vehicles shall be driven only upon the left-hand roadway unless directed or permitted to use another roadway by traffic control devices or law enforcement personnel.

4. Motorcycles

a. Operating Motorcycles on Roadways

(1) All motorcycles are entitled to full use of a lane.

(2) The operator of a motorcycle shall not overtake and pass in any lane currently occupied by another vehicle. Driving on the shoulder of the roadway in order to overtake a vehicle is prohibited; this specifically prohibits "white-lining."



Figure 15: Parked Motorcycles

(3) No person shall operate a motorcycle between lanes of traffic or between adjacent lines or rows of vehicles.

(4) Motorcycles shall not be operated more than one abreast in a single lane.

b. <u>Equipment for Motorcycle Riders and Passengers</u>. All SOFA personnel operating or riding a motorcycle on or off-base shall wear the appropriate PPE consisting of:

(1) A properly fastened (under the chin) protective helmet (DoT or SNELL Approved).

(2) Impact or shatter resistant goggles or full-face shield attached to the helmet. A windshield, eyeglasses, sunglasses or fairing alone is not considered to be proper eye protection. Devices used at night will not be tinted.

(3) Clothing must cover the upper torso and legs; "T" shirts and shorts are prohibited.

(4) Leather boots that cover the ankles; sneakers, "tennis" shoes, or other athletic-type footwear are prohibited.

(5) Full-fingered gloves.

5. Pedestrians

a. The driver of a vehicle shall yield the right of way to any pedestrian utilizing a crosswalk.

b. No pedestrian shall suddenly leave a curb or other place of safety and walk or run into the path of a vehicle which is so close as to constitute an immediate hazard.

c. No vehicle shall overtake or pass any other vehicle stopped at a marked crosswalk or at any other location to permit a pedestrian to cross the roadway.

6. Cellphones, Headphones, or Other Listening Devices

a. Operating a vehicle and using a cell phone is strictly prohibited unless with a hands-free device.

(1) Placing a cell phone on speaker does not necessitate the use of a hands free

device.

(2) When the need to use a cell phone arises, the vehicle operator must completely pull over to the left side of the roadway and park the vehicle. It is preferred to park the vehicle in a parking area, but in the event of an emergency, a vehicle may park as close to the left curbside as possible and not coming into or out of a curve. Hazard flashing lights must be administered as well.

b. Wearing portable headphones, earphones, or other listening devices while operating a vehicle is strictly prohibited.

7. Illegal Parking Sticker

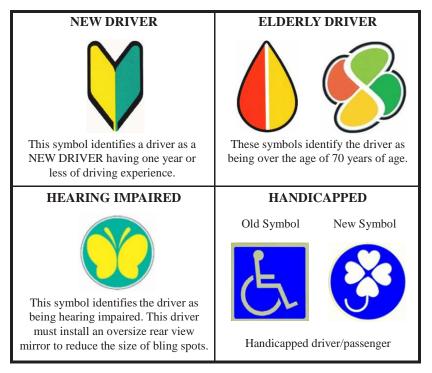
a. An illegal parking sticker may be affixed to an illegally parked vehicle. The user of the illegally parked vehicle who has received the parking sticker may be ordered to pay a fine for a parking violation by the Public Safety Commission.

b. Do not damage, tear, or remove the affixed Illegal Parking Sticker until the fine has been paid. The vehicle operator must immediately go to the nearest Police Station to pay. Any delay in paying the fine may cause additional fines to be assessed or driving privileges suspended.

8. <u>Driver's Marks</u>. The following symbols must be affixed to a vehicle as deemed by licensing authority:



Figure 16: Illegal Parking Sticker



9. Seat Belt and Child Restraint Systems

a. Seat Belts are mandatory for all personnel inside a vehicle when the vehicle is operational; on and off base.

b. Child seats are mandatory for all children under the age of six years of age according to Japanese Traffic Law. When operating a vehicle on or off base, children four years of age or younger or under 45 pounds of weight must be affixed to a child seat.

LL #1 Stop	除行 Slow	Closed to Vehicles & Pedestrians	Closed to all Vehicles	Do Not Enter	Closed to Vehicles & Motorcycles	Road Closed to Large Sized Trucks & Special Duty Vehicles
Road Closed to All Vehicles Except Two Wheeled Vehicles	Closed to Light Vehicles Except Bicycles	Closed to Large Passenger Vehicles	No Right Turn	No Passing	No U-Turn	No Two Step Turns (Turn Normally)
Closed to Two Wheeled Vehicles	Closed to Vehicles with Hazardous Cargo	使 使 す trucks Over 3 Tons	Closed to Bicycles	No Pedestrian Crossing	Closed to Pedestrians	

PARKING SIGNS



NO PARKING No parking at any time, may stop for up to 5 minutes for loading and unloading provided a driver is present at all times



No Parking or Stopping Anytime

SPEED LIMIT SIGNS



SIZE & WEIGHT LIMIT SIGNS



Parking Permitted Signs



Restricted Paths & Roadways



Common Roadway Signs









Direction Indicators



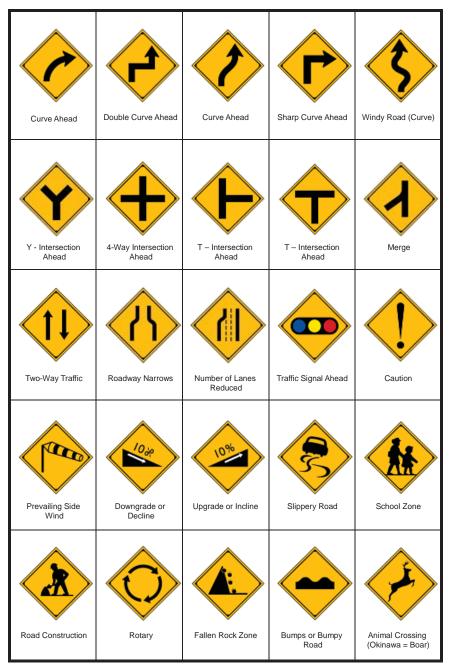
Common Crosswalk Signs



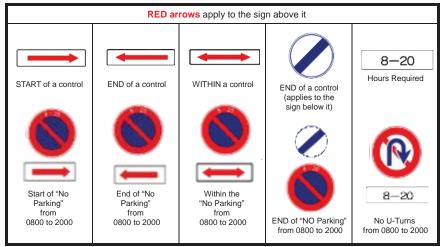
Miscellaneous Roadway Signs

E	►	\checkmark	停止線	「正義正め	
Sound Horn	One Way	Left Turn Permitted on Red	Stop Before the Stop Line	Tire Boot Zone	Detour

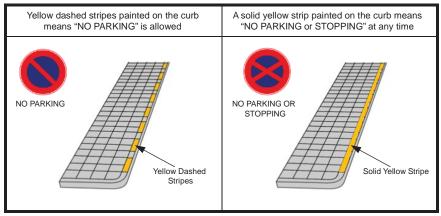
Appendix A: Japanese Traffic Signs and Road Markings

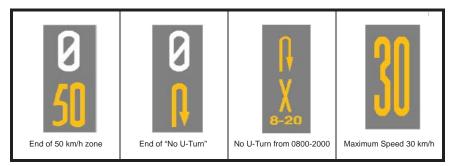


AUXILLARY SIGNS



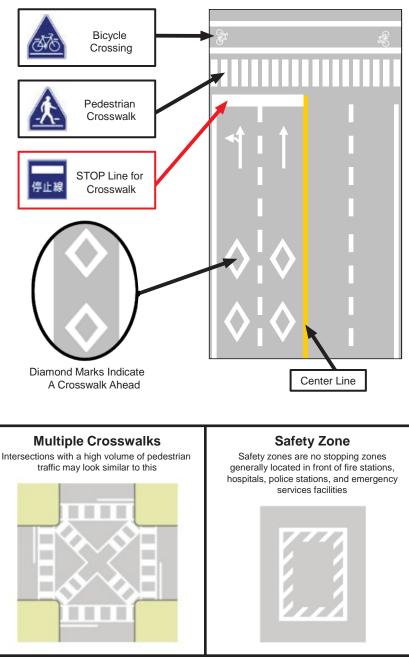
STREET MARKINGS





非常駐車帯 Emergency Parking	了 非常電話 Emergency Telephone		大阪 Osaka ★ 和線 THRU TRAFFIC ↓
東名高速 TOMEL EXPWY 首都高速 SHUTD EXPWY 空記arport Shinjuku Destination & Direction	Parking Area	P 通 计 f 1 km 译唱读 Wa 1 km 译集集 1 km 中共	名神高速 MEISHIN EXPWY 入口 150m
日本橋 Networksave Kamiuma 300m Destination & Direction	日本橋 10 km Nharebasti 日比谷 7 km Hbdya (現法 11 km) Yestotame 5 厚木 26 km Alangi Findows Destination & Distance	登坂車線 SLOWER TRAFFIC 登坂車線 SLOWER TRAFFIC SLOWER TRAFFIC Slower Traffic Keep Left	142 142 142 National Route Marker & Highway Signs
▲ 機変熟 4 機変熟 4 構成系 4 構成系			

Expressway Exit





Provided by the Provost Marshal's Office, Marine Corps Air Station, Iwakuni. All questions or concerns can be addressed to Pass & Registration Supervisor at 253-3161.

...keep our honor clean